Year 10 & 11 Information Eyening

Thursday 13th October



Show My Homework

For Teachers,

Students and Parents


Reigate School

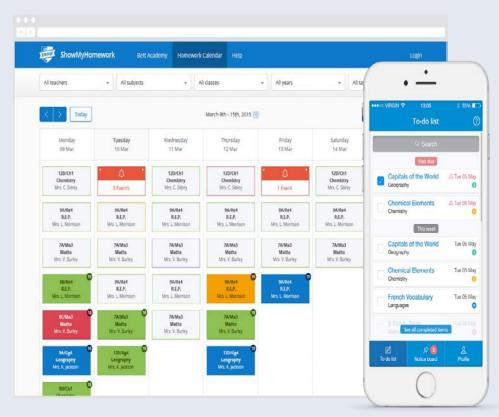
21st September 2016



What is Show My Homework?

A simple online homework calendar showing homework information, deadlines and attachments for students.







Benefits for Parents

See how Show My Homework can benefit you

Visibility

You can see exactly how much homework has been set.



nteraction

It's much easier to take part in home learning.



Accessibility

Translation into multiple languages.



Communication

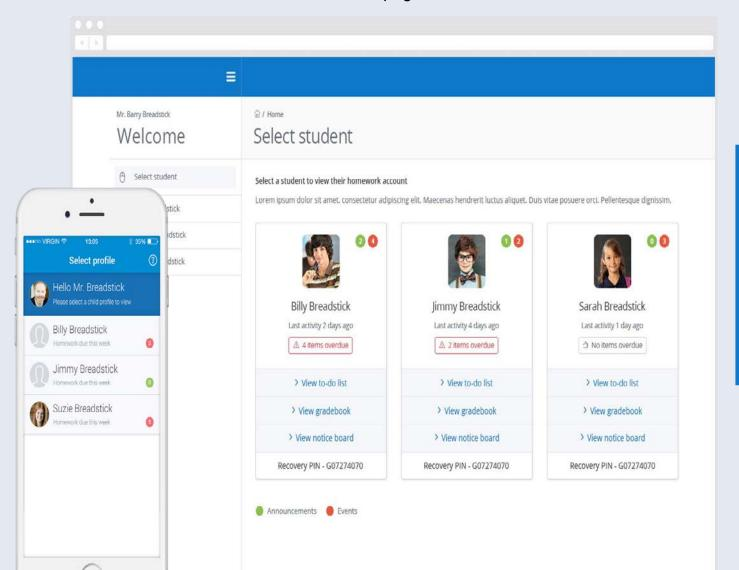
Better communication through school announcements.





Multiple children

If you have more than one child at the school, they will appear on the same page.

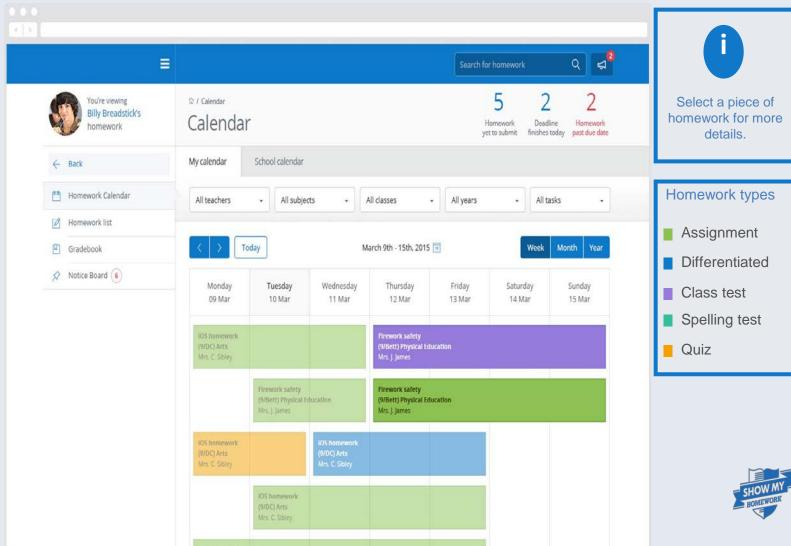






Homework calendar

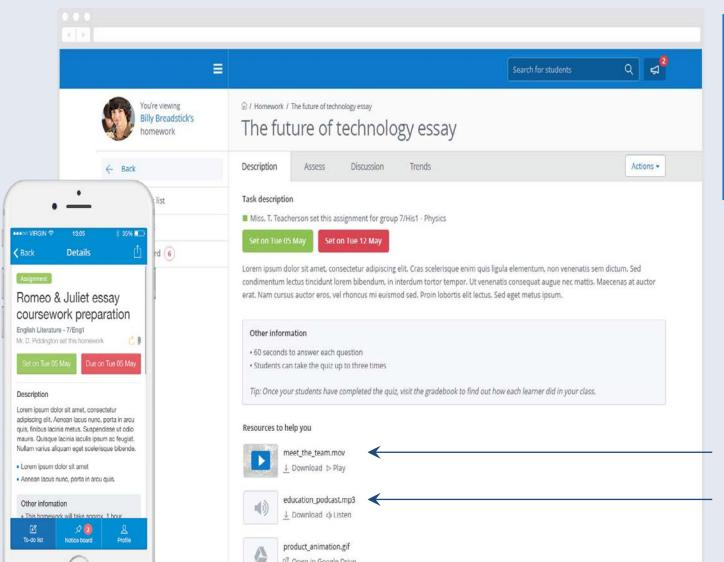
Homework appears in the calendar as a block, stretching from the issue date to the due date.





Homework description

In this view we can see a task's title and description, issue and due dates and how it should be submitted.

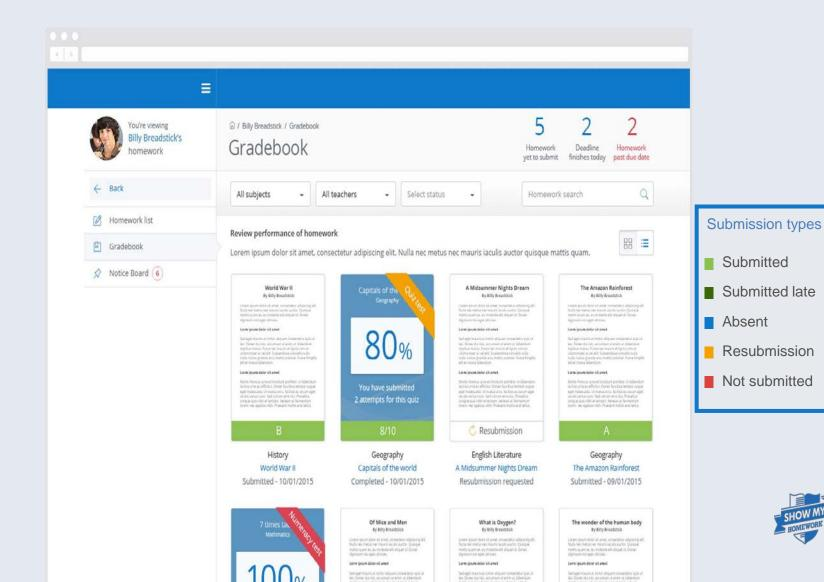






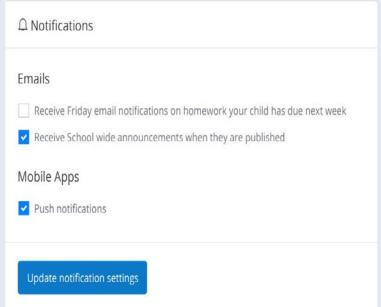
Gradebook

Gradebook helps you keep track of the submission status of homework and grades, if applicable.



Notification







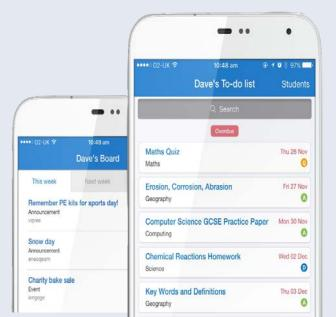


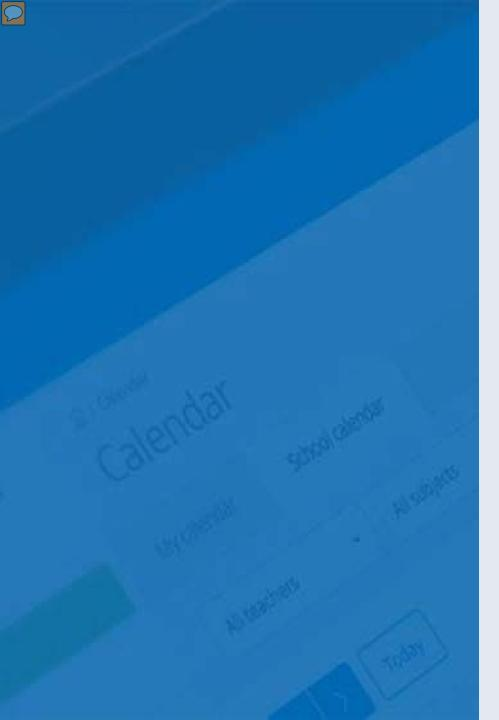
Downloading the App

Please all get your mobile devices out and download the Show My Homework app.

- 1 Have your letter to hand
- Open the app and type in your school's name
- 3 Select the box labelled: Log in with PIN
- Please type in your PIN from your letter (this will begin with a letter followed by eight digits)
- You will now be logged into your Show My
 Homework account and will see your child's current,
 overdue and completed tasks in their To-do List
- Tap on a homework to see the description or go the Notice board tab to view Announcements and Events








Support

Our support team is ready and waiting to help.



0207 197 9550

@showmyhomew
ork

Show My Homework

TeacherCentric Ltd, 4th Floor, 4 Cam Road, Stratford, London, E15 2SN, United Kingdom



Year 10 & 11 2016-17:

- 1. Assessment
 - 2. Reporting

Enabling students to achieve their academic, personal and social potential.



- 1. How are Year 10& 11 being assessed?
- Two formal assessments in most of their subjects this year.

 The results will inform teacher's judgements of progress and where appropriate, feature on the following report.

- 1. How are Year 10 & 11 being assessed?
- Teachers will compare test results to each student's 'flight path.'

• For GCSE a student's 'flight path' is the grade, either 9-1 or A*-G which we expect them to achieve.

 A 'flight path' is based on the GCSE grade previous students with the same Key Stage Two result have achieved in the past.

1. How are Year 10 & 11 being assessed?

New GCSE grade:	Provisional forecast of how current GCSE grades will approximate to the new GCSE grades although this may vary slightly between subjects
9	Top A* performers; around the top half of the 6.8 per cent who got A*s this year are likely to achieve this.
8	Approximately the bottom half of the 6.8 per cent who got A*s this year are likely to achieve this.
7	Equivalent to an A grade pass.
6	Top third of a current B grade pass.
5	Bottom two thirds of a current B grade pass.
4	Equivalent to a current C grade pass.
3	Equivalent to a current D grade pass.
2	Equivalent to a current E grade pass.
1	Equivalent to grade F and G passes.

- 1. How are Year 10& 11 being assessed?
- Year 10 have class based tests in most of their subjects in the Autumn term.
 - They also have a full set of mock exams in the Summer term.

- 1. How are Year 10& 11 being assessed?
- Year 11 have a full set of mock exams in the Autumn term – Monday 14th to Tuesday 22nd Nov.
- Year 11 also have full mocks in English, Maths and Science as well as formal class based tests in most of their other subjects in February.

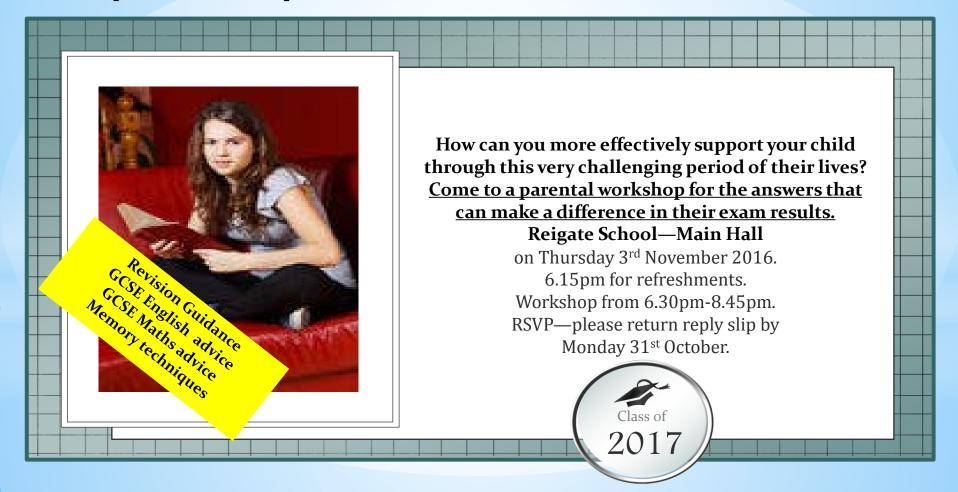
1. How are Year 10& 11 being assessed?

For all mock exams students must have the following: A BLACK PEN, PENCIL, CALCULATOR, RUBBER AND RULER.



1. How are Year 10& 11 being assessed?

- Key Stage Four Parent Revision Workshop
- Thursday November 3rd in the Main Hall
- 6.30pm 8.45pm there will be refreshments!




2. Year 10 & 11 reporting 2016-17

We will track, monitor and report the following information:

- a) Progress made.
- b) Assessment results.
- c) Key Stage 4 likely grade.
- d) Type of student.
- e) Tutor comments.

2a) Reporting Progress



Above expected

Expected

Below expected

Progress is based on test results compared to starting points (KS2)

2b) Reporting Assessment results

•The report will include the result of the latest formal assessment in that subject.





- c) Reporting Key Stage 4 Likely Grades
 - Fine grading in Years 10 & 11.

 A + sign next to the grade signifies the student is secure in that grade and has a chance of achieving the grade above.

 A - sign next to the grade signifies the student is in danger of achieving the grade below.

2d) Reporting Type of Student

Motivation for learning Behaviour for learning Organisation for learning Co-operation for learning Mindset for learning

Each scored on a 1 – 4 basis with staff and parents given best fit descriptors for each criterion.

2e) Tutor Report

- ✓ Every student will have one tutor report at the end of the year.
- ✓ A free hand comment by the tutor and reflect all the achievements by the student over the year




Future Report

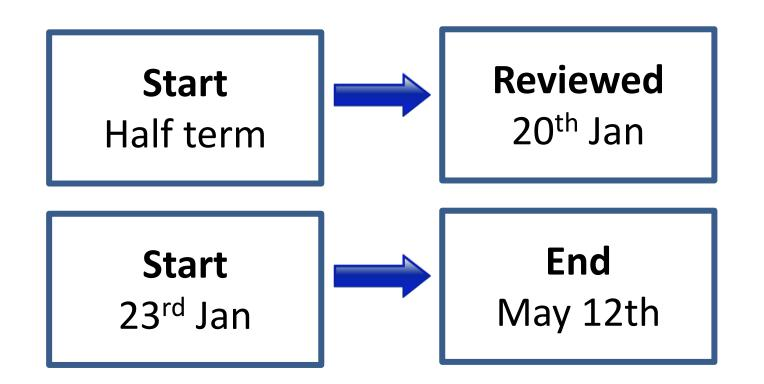
A full report home will look like this with an accompanying legend:

	Latest assessment	Current progress	Estimated Grade	Motivation for Learning	Behaviour for learning	Organisation for learning	Co-operation for learning	Mindset for learning	
Subject									Strategies for Success
English	7 1	Expected	7+	2	2	1	3	2	Practise writing under timed conditions to improve examination skills.
									Re-read the set texts, making revision notes as part of the process.
Mathematics		Above Expected	8-	1	1	2	1	_1	Make sure Independent Study is given in on time.
					·		·		Use mymaths to help with Independent Study.

After school revision Study leave








Personalised timetables

	Monday	Y/N	Tuesday	Y/N	Wednesday	Y/N	Thursday	Y/N	Friday	Y/N
W/C - 31/10/16		\top	Maths		Graphics	\top		\top		
W/C - 31/10/16			CBN - M1		JKE - T2					
111/0 07/44/45		T			Graphics	T	Science	\top		
W/C-07/11/16					JKE - T2		JKE - S8			
Mocks										
W/C 24/44/45		T	Maths		Graphics	T		\top		
W/C-21/11/16			CBN - M1		JKE - T2	1 1				
WO 38/44/45		T			Graphics	\Box	Science	T		
WC - 28/11/16					JKE - T2		JKE - S8			
W/O 05/43/45			Maths		Graphics	T				
W/C-05/12/16			CBN - M1		JKE - T2					
W/C-12/12/16		T			Graphics	T	Science	\top		
VV/C=12/12/10					JKE - T2		JKE - S8			
Christmas										
W/C 02/04/47		T	Maths		Graphics	ТП		\top		
W/C-03/01/17			CBN - M1		JKE - T2					
W/C-09/01/17					Graphics	\top	Science			
					JKE - T2		JKE - S8			
W/C-16/01/17		\top	Maths		Graphics	\top		\top		
VV/C-10/01/1/			CBN - M1		JKE - T2					

On the right hand side of each revision session please state Yes or No (Y or N) if you	wish to attend.
List any subjects not included above that you would like to apply for extra support i	n:
Parent/Carer signature:	Student signature:

Study Leave?





Normal start time 8:45


Lessons finish at 14:00

Students just attend specified sessions

	1	2	3	4	5	6
7	8	9	10	11	12 Celebration event	13
14	15	FRENCH BIOLOGY	17 ICT RE	18 CHEMISTRY DRAMA	19 SPANISH PE	20
21	ENGLISH GEOG	23 MEDIA RE	BUS STUD PHYSICS	25 MATHS	26 ENGLISH	27
28	29 Half term	30 Half term	31 Half term		May 2017	

	June 2017		1 Half term	2 Half term	3	
4	5 HISTORY	6 ENGLISH GEOG	7 COMP SCI RE	8 MATHS	9 BIOLOGY BUS STUD	10
11	12 ENGLISH	13 MATHS CATERING	14 CHEMISTRY HISTORY	15	16 PHYSICS RES MAT	17
18	19	20 HISTORY GRAPHICS	21 DANCEN EX	22	23	24
25	26	27	28	29	30	

any exeption?



Year 10 Team

Mrs Powell



Assistant Heads of Year:



Mr Mohan

Mrs Singleton



Thank you for your help and support so far.

What we are doing now to help with the final push:

- 1) Mentoring
- 2) Individualised Revision Timetables
- 3) Intervention Meetings

Two new Assistant Heads of Year



Mrs Hartnett – 11SHA



Mr Jones – 11RJO

Year 11 Prom 2017 – Epsom Downs Racecourse – Friday 30th June



College Interview Days:

<u>Friday 14th October</u>: Reigate College and East Surrey College application form deadline – tomorrow!!

East Surrey College: Monday 7th November

Reigate College: Thursday 24th November

or

Monday 28th November

Other important dates after Christmas:

- Thursday 12th January Year 11 Parents'
 Evening
- <u>Tuesday 16th May Wednesday 21st June</u>: GCSE EXAMS (provisional)
- Friday 30th June Yr 11 Prom
- Thursday 24th August RESULTS DAY!

Only 133 school days left!

Thanks again for your support!



Reigate School - Year 10 & 11 Overview

Sam Davey – Associate Principal (Pastoral & Support)

We are Your Sixth Form

- Reigate School is one of our partner Schools
- Students are guaranteed a place as long as....
- They meet our entry requirements
- They have a good attendance record and school report

Results & Reputation

Success Rates94%

A level Pass rate 99.1%

BTEC L3 Pass rate 100%

High Grades (A*/A/B, Dist*/Dist)

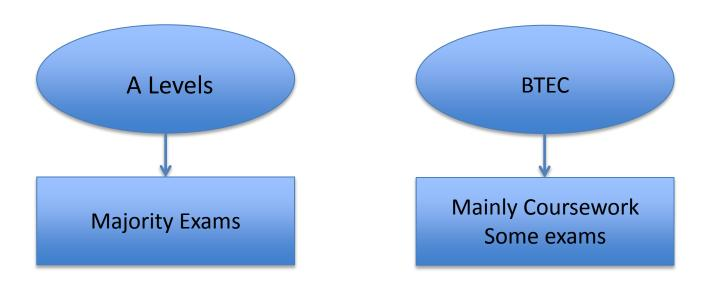
Predicted 1,563

Achieved 3,481

- Classified as "outstanding" by Ofsted on <u>every key</u> <u>measure</u>
- A Beacon College
- A Teaching School nationally recognised for exceptionally high achievement and innovation.

College Information

 Curriculum offer covers 42 subjects to do A levels and BTEC qualifications – follows on from subjects the students do at school (and some new ones too).



 You can study a 'mix & match' of A levels and BTEC's along side each other.

Levels

Within post 16 education there are different levels of study...

Levels	Predicted Grade	Note
1	E, F, G's (or equivalent) at GCSE 1, 2 in new grading for Maths & Eng Pass in BTEC	Not available at Reigate College
2	mainly C, D's (or equivalent) 3 in new grading for Maths & Eng	GCSE Level
3	mainly A, B, C's (or equivalent)	

- To progress on to Level 3 course at Reigate College you need 5 A*- C grades at GCSE (or equivalent) or Merit / Distinction in BTEC or OCR
- Maths & English are particularly important for most Level 3 subjects.

Entry Requirements

- You can study any combination of subjects you like as long as you are individually qualified to do so.
- For example...

Subject	Requirements
Gov & Pol	Either English Language 5 or a grade B in History
Psychology	At least grade 4 in English Language & Maths and at least a grade C in science subject. One of the subjects must be at grade 5 or grade B.

What to do Now

If your son/daughter is year 10...

- Start thinking about what they might want to do after school. Is it College?
- Is Reigate the right place for them?
- What courses?
- Do we offer them?
- Do your research? Website

If your son/daughter is year 11...

- Hopefully they have been to our open evenings
- Application has been submitted to school (Interviews 24th & 28th Nov)
- Subject choices may well change..... That is ok...
- Ensure <u>excellent report</u> and <u>attendance</u>
- You will get expert advice and guidance.

Process 16/17

Date	
May 2016	Yr 10 Assemblies
June/July 2016	Yr 10 taster days
September	Yr 11 assemblies
2016	Prospectuses for both colleges and application
	forms given out
September	Reigate College Open evenings 29/9/16,
/October 2016	2/10/16, 3/10/16 6.30- 8.30pm
October 2016	Application form to be completed and given in
	to School before half term holiday

Process continued

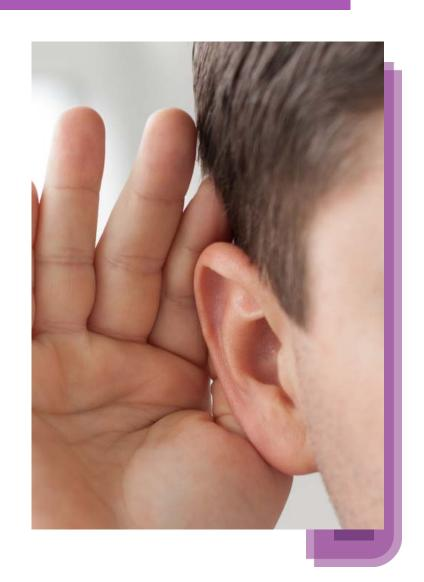
Date	
Thurs 24 th &	Interviews for Reigate School students at Reigate
Mon 28 th	College
November	References and predicted GCSE grades requested
December	Offer letters sent with acceptance form
2016	
January 31st	Deadline for return of acceptance form to college
2017	
July 2017	Introductory day at Reigate College 6 th July

Process continued

Date	
August 24 th	GCSE results published
2017	
August 30 th	Choices day at Reigate College
2017	
September	31/8/17 - 4/9/17 Enrolment interviews at Reigate College
2017	
11 th	Courses start at Reigate College
September	
2017	

Tip to Parents & Students

- Listen to any advice given to you from:
- Tutor
- Teachers,
- Head of year,
- Careers
- Interviewer
- Subject specialist etc.




What makes Reigate College so special?

- Choice and combinations of subjects
- Specialist teachers; outstanding results
- High quality accommodation and resources
- Expert support Ofsted recently described the Pastoral support as 'exemplary'
- The Aspire Programme
- Working with parents.

Your College

• If you decide to come to us, we look forward to welcoming you to the College in September 2017/8!



reigate•college

Thank you

high quality education in a supportive community



Kevin Standish

Deputy Principal



Why Choose ESC?

- > Top of the range facilities
- > Wide variety of courses
- > Easily accessible by train or bus
- > Practical, work related courses
- > Work experience incorporated into the courses
- > Tutors with professional experience and knowledge
- > Rated Good with Outstanding Areas (Ofsted Report January 2015)
- > Ranked 15 out of 216 Further Education Colleges for 16-18 year olds (2014/15 National Success Rates)

Course Areas

- > Applied Science (Forensic Science)
- > Art, Design & Media Reigate School of Art
- > Aviation, Cabin Crew and Travel & Tourism
- > Business, Accounting, IT & Games Design
- > Childcare/Early Years
- > Construction
- > Engineering
- > Hairdressing, Beauty & Media Make-Up
- > Health & Social Care
- > Life Skills
- > Motor Vehicle Repair & Motor Sports
- > Public Services & Sport

New A-Levels for 2017

THIS EXCITING
NEW 2-YEAR
STUDY
PROGRAMME
GIVES YOU THE
OPPORTUNITY
TO STUDY
TWO A-LEVELS
ALONGSIDE
THE UAL ART &
DESIGN LEVEL 3
DIPLOMA:

MIX AND MATCH TO CREATE YOUR OWN PERSONALISED STUDY PROGRAMME

UAL Art & Design Level 3 Diploma

84 UCAS Points (Grade Distinction)

Graphic Design A-Level

56 UCAS Points (Grade A*)

Graphic

Design

A-Level

Photography A-Level

56 UCAS Points (Grade A*)

Textile

Design

A-Level

Textile Design A-Level

(incorporating Fashion, Costume & Interior Design) 56 UCAS Points (Grade A*)



Textile Design A-Level UAL Art & Design Level 3 Diploma

Photography A-Level UAL Art & Design Level 3 Diploma

> Photography A-Level

Graphic Design A-Level



Minimum Direct Entry Criteria for 2017/18

There are specific entry requirements relevant to each Study Programme, which are shown in the course guide and on www.esc.ac.uk.

Study Programme:	Entry Requirements:
Level 3	5 GCSE grade A*-C (9-4) that includes English & Maths or; BTEC Level 2 Diploma / Extended Certificate Merit/Distinction and GCSE grade A*-C (9-4) in English & Math
Level 2 (to include GCSE English and Maths where grade A*-C (9-4) not already achieved)	5 GCSE grade A*-D (9-3) that includes English & Maths or; BTEC Level 1 Diploma Merit/Distinction and GCSE grade A*-D (9-3) in English & Maths
Level 1 (to include English and/or Maths where grade A*-C (9-4) not already achieved)	4 GCSE grade A*-E (9-2) that includes English & Maths
Entry Level or Level 1 (to include English and/or Maths)	Few or no formal qualifications



Student Success after ESC

University

UAL St Martins London / London College of Fashion / Kent Loughborough / Falmouth / Brighton / Bournemouth / Portsmouth / Exeter / Warwick / Chelsea School of Art / Durham / Surrey / Oxford Brooks / St Mary's / Canterbury

Employment

BBC / Pinewood Studios / White Stuff / ASOS / Thales UK / Smart Aviation / British Airways / L3 Link / Canon / YMCA / SGE Services / Easyjet / Menzies Gatwick / Hilton Hotel

Your Pathways



Higher Education at ESC

> Outstanding progression

Our students progress on to top UK universities such as Kings College London, University of Surrey and University of Bath

> High quality teaching & learning

Students benefit from smaller class sizes than University meaning more individual attention and support

> Study close to home

Study locally at Level 4 and above and pay lower tuition fees than at university

Validated by top universities



University of Brighton





Your Pathways



Apprenticeships & Traineeships



We have a dedicated Employer Services team that are here to help provide you with more information on Apprenticeships



Your Pathways



Links With Local Employers



We can help
arrange your
work experience
placement

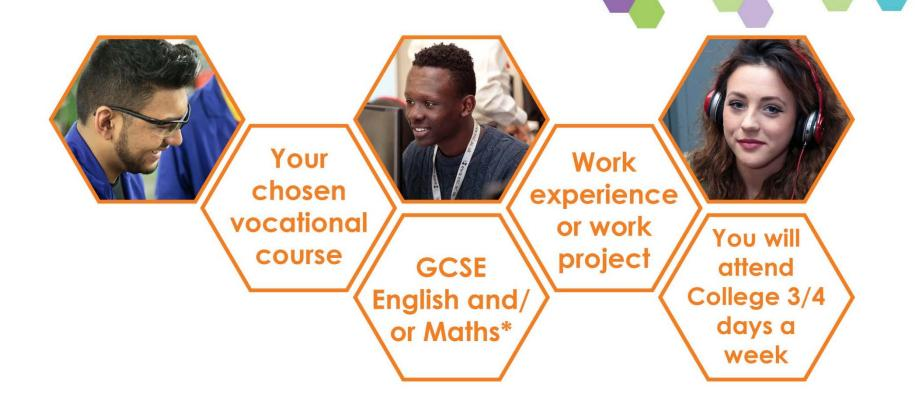


Meet top local employers at the annual ESC Job Fair Employers such as
Canon, Ericsson and Govia
Thameslink visit the College
to share the latest news in
their sector

Job Board exclusively for ESC students to view and apply for local part-time and full-time jobs



Your Study Programme



* If Grade C/4 not achieved

Enrichment at ESC



Freshers' Fair

Fantastic deals and fun games & activities



Trips & Excursions

Team building days, trips with your class, visits to national events



Opportunity to get involved with helping organise activities and coach sports sessions

College Sports Teams & Clubs

Archery, Basketball, Touch Tennis, Football, Netball, Futsal, Badminton & more



Support For You

One-to-one support if you need it

Close and supportive community



Dyslexia
and
dyscalculia
testing and
support



Work Experience



Rebecca said: "I have developed my confidence so much and am always well supported by the staff."

As part of her course, Rebecca did her work experience placement with the YMCA. She made a very positive impression and was given the opportunity to progress onto an **Apprenticeship in Childcare** with the YMCA.

Rebecca is a former student of **Reigate School.**

Joint Application Process

Joint Application forms available for East Surrey College and Reigate College Partner Schools



	ge PARTNER APPLICATION I use that both sides of this form are comp		eigate	
PERSONAL DETA	ILS	neted and that you sign overleaf,	Use BLOCK	CAPITAL S
	First Name:			- inco
Surname:		Father/Guardian Name:		
Hame Tel Number:		Address :		
Personal Mobile Tel N	ember:			
Student's Pertonal En	nail Address:	Mobile Tel Number:		
Address:		Email Address:		
Postcode: Are you currently or have you recently lived in foster care or care? Yes No. No.		Morher/Guardian Nama: Address an elubero Mobile Tel Mumber: Email Address:		
Nationality:	Gender: ☐ Male ☐ Female ☐ Other			
Date of Birth:	Age on 31/08/17:		-	
DUCATION	The same of the sa	☐ Both ☐ Mother/Legal Guardian	D Eathers	to be sent to
Name of present or last a	chool or cotes - 2		an andread	gar Guardian
GCSE English Languag			Grade Passe / Predicted	examinatio
			-	
			-	
		The second linear lands and th	_	
LEGE CHANGE				
LEGE CHOICE I woul	d like to apply to (please tick as econociate)			
LEGE CHOICE I would surrey College []	d like to apply to (please tick as appropriate): Refipste College □ Both			
LEGE CHOICE I would surrey Cotege to total avoids requisited for	d like to apply to (please tick as appropriate): Régale Cottege Both study at East Surrey Cotlege, List up to 2 in o	CI Interest of preference		_
ots/Levels requested for	Study at East Surrey College. List up to 2 in o	Industrial or preference including Apprens	coships or Tra	noeshipsi;
ots/Levels requested for	Study at East Surrey College. List up to 2 in o	Circler of preference including Apprens	caships or Tra	noeships;
ots/Levels requested for study	Both study at East Surrey College. List up to 2 in o	Order of preference including Apprensis	caships or Tra	noeships;
ots/Levels requested for study	Both study at East Surrey College. List up to 2 in o	Conference including Approxitions for incident of preference including Approxitions (Conference)	iceships or Tra	noeshipe;
cts/Levets requested for its requested for study of the your career aims? (if	Study at East Surrey College. List up to 2 in or at Reigate College. List up to 4 in order of pre- parations of the college.	Transport of preference including Apprend formore:	coships or Tra	noeships:
cts/Levols requisited for its requested for study in the your career aims? (if list any work/voluntary of	Book sfudy at East Surrey College, List up to 2 in o Relight College. List up to 4 in order of pred Relight College. List up to 4 in order of pred Relight College. List up to 4 in order of pred Relight College.	forinces	ionships or Tra	noeships:
its Levels requested for its requested for study in the your career aims? (if list any work/voluntary of	Study at East Surrey College. List up to 2 in or at Reigate College. List up to 4 in order of pre- parations of the college.	forinces	ionships or Tra	noeships;

Important Events - Year 11

2016

October 14th Complete joint application

November 7th Attend College interview & receive offer

2017

August 24th GCSE results day

August 29th Start of course enrolment

September 11th Start of term

October 30th Full-time course Parent/Carer evenings



Important Events - Year 10

2017

March 1st Year 10 College Open event

June 17th College Open event

July 4th & 5th Year 10 Taster days

September 22nd College Assembly



Open Events 2016-2017

Avoid the queue and pre-register online at www.esc.ac.uk

Thursday 10 November 2016

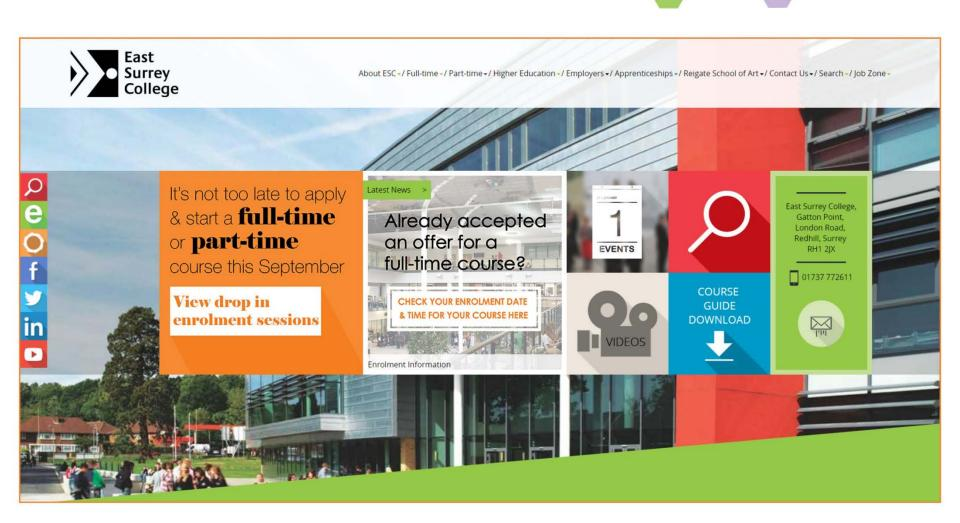
17:30 - 20:00

Wednesday 1 March 2017 17:30 - 20:00

Saturday 17 June 2017 10:00 – 14:00



www.esc.ac.uk



Reigate School

Dear Parent/Carer, September 2016

Reigate School - E-safety Factsheet for Parents

Reigate School recognises that social media is a part of everyday life for the majority of students. We recognise that when used responsibly, it is an important and valuable means of communication.

At Reigate School we are committed to making students aware of the possible risks which may arise from the inappropriate, irresponsible or careless use of social media and we educate our students through assemblies, form periods and the PHSE curriculum.

We recognise you have a pivotal role to play in supporting the school to help your child be safe and responsible when using social media, and value this very much.

The enclosed E-Safety Factsheet for parents provides information and statistics on this topic and is intended to provide parents with key tips on how to protect and support your son/daughter in using social media in a positive and responsible manner. Further to this advice we would suggest that you limit unsupervised use of phones and other communication devices, for example, we would encourage that you do not allow the device in the bedroom at bed time.

There are several useful links at the bottom of the factsheet which provide further detailed information on this matter. There are also links on the Internet Safety page of the Parents' section of the school website.

Working together with you, we want to ensure that learning is not hindered and is always the priority for any student at Reigate School

Thank you for your support in this matter.

Yours sincerely,

M Alexander Deputy Headteacher

E-safety Factsheet for Parents

Parental Concerns

- A quarter of parents of 5-15s are concerned about the online content their child is exposed to.
- One in five parents of 5-15s are concerned about whom their child is in contact with online
- A third of parents of children aged 5-15 are concerned that their child may be giving out personal details to inappropriate people.
- Around three in ten parents of 5-15s are concerned about online bullying.
- A quarter of parents of 12-15s are concerned about their child sharing inappropriate or personal photos or videos online.
- One in four parents of 5-15s are concerned about their child seeing content which encourages them to harm themselves.
- One in eight parents of 12-15s feel they don't know enough to help their child manage online risks.
 Source: OFCOM

Key tips:

- Know what your children are doing online.
- · As they get older, ensure that they become more resilient to the pressures associated with the Internet
- Be aware who your children are talking to online. Make it clear that people that they don't know are strangers
- Explain why your children should not give out personal details online.
- Emphasise that having many different 'followers' or 'likes' does not necessarily make them popular
- Explain to your child that nothing is private on the Internet anything can be copied, whether it be private pictures, comments
 or messages.
- Point out that your child should always consider what an employer or partner might be able to find about them on Google in 5 to 10 years' time.
- · Avoid replying to junk, spam or phishing emails, or opening attachments which might contain viruses or malware.
- Make sure that children become better critical thinkers and can evaluate content on the Internet such as propaganda.
- Ensure your child does not meet up with online friends.
- Creating a positive environment where your child can be open and inquisitive and feel confident discussing their online experiences, whether positive or negative.
- · Teach your children how to block and report any behaviour or content which makes them feel uncomfortable.
- Investigate ways in which you can set parental controls on devices and home broadband

Useful links:

- www.thinkuknow.co.uk
- www.internetmatters.org/
- www.commonsensemedia.org/
- www.childnet.com/
- www.e-safetysupport.com

E-safety Factsheet for Parents

Positive and Negative Aspects of the Internet:

Positive aspects of the Internet and Apps:

- · Great for research and creativity
- Cheap or free communication and collaboration
- · Easy to create and publish content and get it noticed
- Great for children to develop future job skills as fun hobbies
- Introduces children to the world of commerce and business
- · Encourages creativity and individualism
- · Children feel they have 'ownership' of the Internet

Negative aspects of the Internet and Apps:

- Cyber bullying and the lack of appropriate rules
- Online privacy and personal information and the increasing likelihood of being hacked
- Reputation management and 'digital footprint'
- Sexting, grooming, pornography and inappropriate material
- Illegal downloads and copyright infringement
- · Spam, phishing, viruses and malware
- Children lying about their age to get onto social networking platforms with a 13+ age limit
- Pressure to respond to comments 24/7

The positives need to outweigh the negatives in e-safety education:

The best outcome regarding e-safety incidents, cyber bullying and online harassment with school-aged children is always to persuade the pupils to see the consequences of their actions and remove the material of their own accord. It is important to promote positive digital citizenship and ensure that children treat peers with respect.

Much better outcomes are seen when children decide for themselves what is and is not appropriate and self-regulate their actions. Schools and parents have a huge role to play in providing this guidance first, rather than imposing rigid rules and sanctions as an initial measure.

Minimum age limits:

Most social networking sites and apps are based in the US and under privacy laws in this country, you have to be 13 years old to register. There is no legal violation if you use these sites or Apps, if you are under 13. The only rule you are breaking is the terms and conditions set up by company that owns the site or App.

Many children and young people have become savvy to this and use sites below the age of 13. The important issue around this is that they can then put themselves in potential danger as predators can target them when using this sites/Apps. With the development of video streaming and photo Apps, children need to be aware of the pitfalls

Also, parents need to be aware of back channeling which is when conversations take place along side an activity e.g. playing video games.

Statistics:

Social Networking Use

- Facebook now has 1.55 billion active users.
- 2.9 billion Google searches are made every day.
- 2.7 million blog posts are published every day.
 Source: https://hostingfacts.com
- Instagram has a much younger audience, 39% of its UK users are aged 16-24.
- 64% of Instagram users are female vs 56% of Facebook users.
 Source: http://www.rosemcgrory.co.uk/
- 60% of Snapchat's users are 13 to 24 years old. Similarly, 63% of its audience are 18 to 34-year-olds Source: (Snapchat).

E-safety Factsheet for Parents

- YouTube has over a billion users—almost a third of all people on the Internet—and every day, people watch hundreds of millions of hours of YouTube videos and generate billions of views.
- Once users are on YouTube, they are spending more time per session watching videos. On mobile, the average viewing session is now more than 40 minutes
 Source: You Tube

Sexting

- Six out of 10 teenagers say they have been asked for sexual images or videos
- 40% said they had created a sexual image or video, and about a quarter said they had sent one to someone else by text.
- Of those who had sent an image or video to someone else by text, 58% said the image had been sent to a boyfriend or girlfriend, but a third said they had sent it to someone they knew online but had never met.
- About 15% said they had sent the material to a stranger.
- Of those who said they had sent a photo to someone, 20% said it had then been shared with other people, while 28% said they did
 not know if their picture had been shared with anyone else.
- More than half (53%) of those questioned said they had received a sexual photo or video, a third of whom had received it from a stranger.

Source: NSPCC/Childline

Online behaviours

- One in six 12-15s and one in ten 8-11s who go online say they have seen something online in the past year that was worrying, nasty or offensive
- Three in ten 12-15s (28%) said they knew of someone who had had any of a range of negative experiences asked about, including online/mobile contact or conduct, in the past year.
- Around one in 12 12-15s (8%) say they have been contacted online by someone they do not know and one in eight (13%) know someone this has happened to.
- Two per cent say they have seen something of a sexual nature, either online or on their mobile phone, rising to 5% saying they know someone this has happened to.
- Only one in ten 8-11s and 12-15s say they have personally experienced any kind of bullying in the past 12 months, including face to face.
- Some older children (12-15s) do have knowledge of potentially risky behaviours, for example one-third of Internet users know how
 to delete their browsing history.

Source: OFCOM, 2015

Childrens Internet Use

- 12-15s now spend nearly three and a half hours a week more online than they do watching a TV set.
- Tablets are now the device most often used for going online among all age groups except 12-15s.
- 12-15s in 2015 are most likely to use their mobile to go online; seven in ten 12-15s now have a smartphone.
- The majority of children aged 5-15 live in households with access to on-demand services. 12-15s who watch both TV and YouTube content are more likely to say they prefer to watch YouTube.
- Three-quarters of 12-15s have a social media profile. Facebook continues to dominate as the main network of all children, but imaged-based apps are growing in popularity; increasing numbers of children have a profile on Instagram or Snapchat.
 Source: OFCOM